SOCIAL MEDIA THREAT REPORTING AND CRIME AWARENESS WEB BASED SYSTEM USER MANUAL

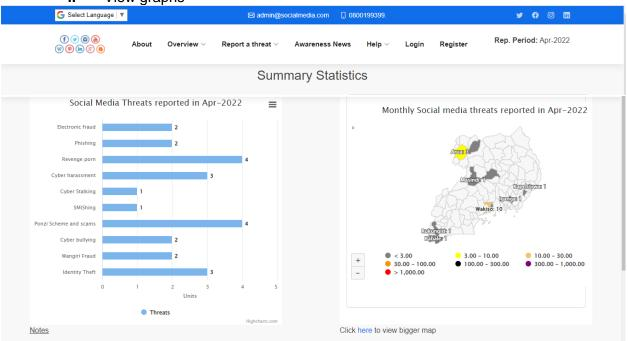


May 2022

Prepared by: Jimmy Haguma

1. Starting the Application and Navigation

- **a.** Load the system from https://socialmedia.archersug.com/ You will be presented with adashboard.
 - i. View graphs



- **b.** View the main menu at the top of the system.
 - It has About, Overview, Threat Reporting, Awareness News, Help, Login, Register and Reporting Period



Illustration of how to navigate through the system.

About

 Click About to View a brief of the system.



The social media threat reporting and crime awareness system is intended to enhance and facilitate the reporting of social media threats and to create awareness among the law enforcement agencies, Justice Law and Order Sector, ICT regulatory bodies and the general Public. It brings together the different players in the online communities. These will range from the information quest and naïve users. Such persons will share their experience, attached techniques and notable threats which will form awareness news so as to empower the users. Such events cover areas of;

- 1. Mobile security
- 2. Innovation in the cyber space
- 3. Social media applications
- 4. Breaches and discoveries among others

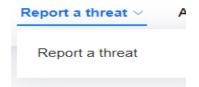
Copyright ©2022 | Developed by Jimmy Haguma

Click overview

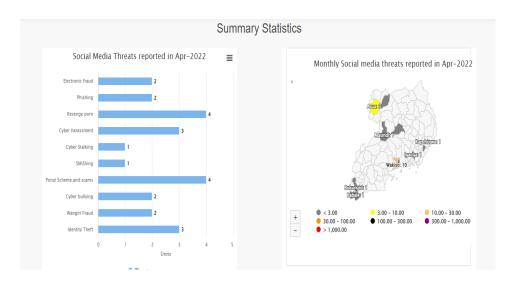
 Click Summary statistics



Here you will view the statistics of the reported threats over a period of time inform of graph and map



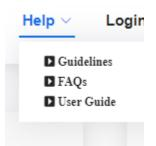
You can report threats anonmously

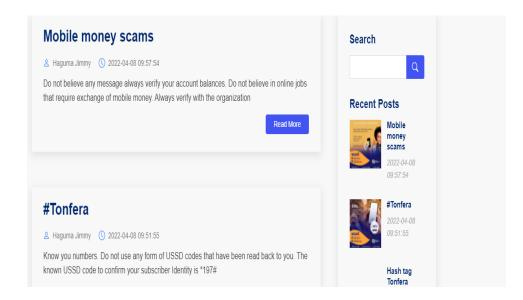


Report a Threat	
Report a threat to	Select Threat Response team
Type of Threat	Select type of Threat
Description	
	h
Location	Select District
(If you wish to be contacted, please go ahead and	d put the contact email address, otherwise, you are free to leave it blank.)
Response Email	
	Report
Uganda Police Force(UPF) toll free lin	ne 0800199399.
Uganda Communications Commission	on (UCC),toll free line 0800222777.

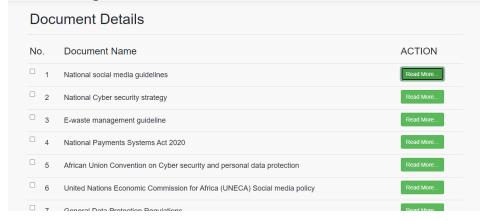
Awareness News

List some of the awareness campaigns and tips on how to avoid online scam

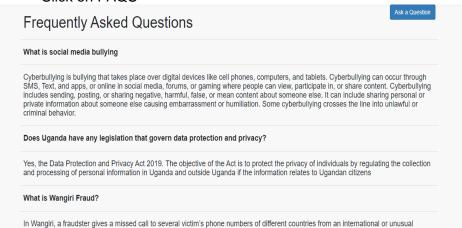




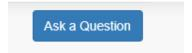
Click guidelines



Click on FAQS



asked or you can ask a question by clicking on ask a question button



On click of ask a question button a screen will pop where you will write your question and click submit.



Login E

Click Login if you registered to access your account. Fill in your credentials to login.

Sign In Email Password Login Forgot Password

Register

Click register to add an account

You can review some of the questions that have been

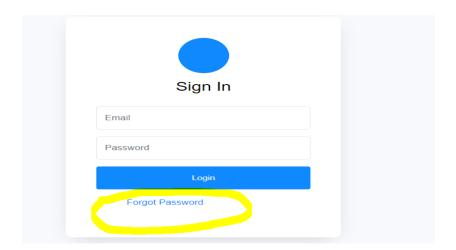
Register		
Firstname		
Lastname		
Contact Number		
Address		h
Email		
Password		
	Register	

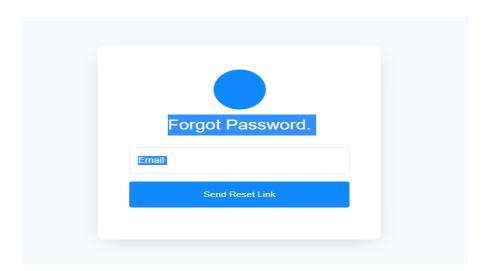
Forgot Password

Incase you forgot password go to login page and click the highlighted text showing forgot password . You will be directed to a forgot password page.

Add your email click Send click and check your email inbox.

Reset your password.

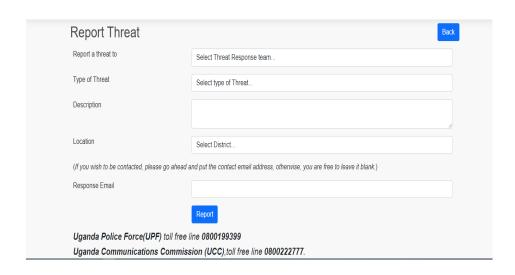


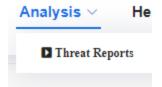


 Report Threat After Login
 You can view and edit the threats you have reported.

Attach email in case you want to be contacted.

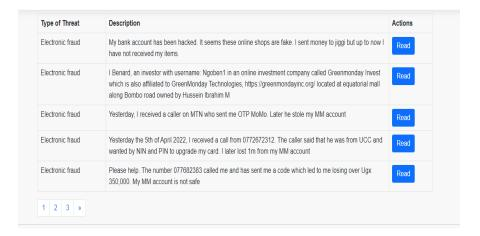
Click report.

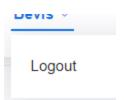




After login you will view reports (of threats reported)

Under the analysis module





Click under your account name to logout.

THE END